

300 N. Opdyke Rd. Auburn Hills, MI 48326

## SUBMITTAL SHEET

JOB NAME		ITEM TAG
JOB LOCATION		PART NUMBER
CONTRACTOR	DATE	
ENGINEER APPROVAL	DATE	

## **MIXING VALVE ACTUATOR FOR LMV-3 MIXING VALVE**

## 24V Floating

Features a floating motor to control the delivered water temperature with the LMV-3 mixing valve.

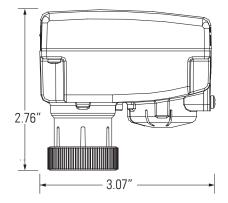
The actuator must be paired with a controller that can provide a 24V floating output signal.

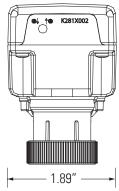
Has a Red/Green signaling LED to visually identify the direction of movement for the actuator.

28mm knurled brass nut for easy attachment to the 3-way valve. No tools required.

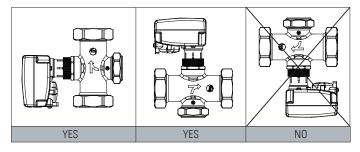
Small compact design to aid in close-quarters installations.

Electrical Connections:		
Brown	"UP", Stem is rising to allow additional mixing.	
White	"COMMON"	
Green	"DOWN", Stem is lowering to	
	reduce the amount of mixing.	
Technical Data:		
Supply Voltage	24 V, 50-60 Hz, + -3V	
Power Consumption	5 VA	
Control Mode	3-position (floating)	
Stroke Time	85 seconds	
Stem Force	27 pounds	
Max Stroke	.26 inches	
Connecting Cable	5 ft.	
Mounting Nut	M28 x 1.5 brass ring	
Weight	5.3 Oz	





Pictured: 800-761 Actuator Dimensional



Acceptable mounting positions



Pictured: LMV-3 & 800-761 Actuator